UNENCLOSED 90 °/ADJACENT EXIT PLATFORM w/PLATFORM GATE (PIT APPLICATION) **VPL-3300B SERIES VERTICAL PLATFORM LIFT**

TECHNICAL DATA/SPECIFICATIONS

RATED LOAD: INPUT POWER SOURCE:	750 lbs max
-DC BATTERY POWERED UNIT:	110-120 Vo
DRIVE: -DC BATTERY POWERED UNIT:	1/2 hp moto
INTERMEDIATE REDUCTION: FINAL DRIVE:	Dual 4L styl 1" dia. ACN
MOTOR CONTROLLER: -DC BATTERY POWERED UNIT:	24 VDC Re
SPEED: -DC BATTERY POWERED UNIT:	
-DC DATIENT FOVERED UNIT.	io ieet per i

For complete technical specifications please see ILS-01100 "VPL-3300B Series Commercial Vertical Platform Lift Technical Specification"

PERFORMANCE STANDARDS

Product Code: PCE

USA FOOD & DRUG ADMINISTRATION: CLASS II, 510(K) Exempt, File No. 890.3930, ASME A18.1-2011 (Section 2) Safety Standards for Platform Lifts and Stairway Chairlifts CSA B355-09 Lifts for Person's with Physical Disabilities CSA B44.1-11/ASME-A17.5-2011 Elevator and Escalator Electrical Equipment

LS-01105**SHEET 1 OF 3** REV. 1 (5328)(4/8/13)(DPG)



ximum.

olt 3 Amp 60 Hz battery charger.

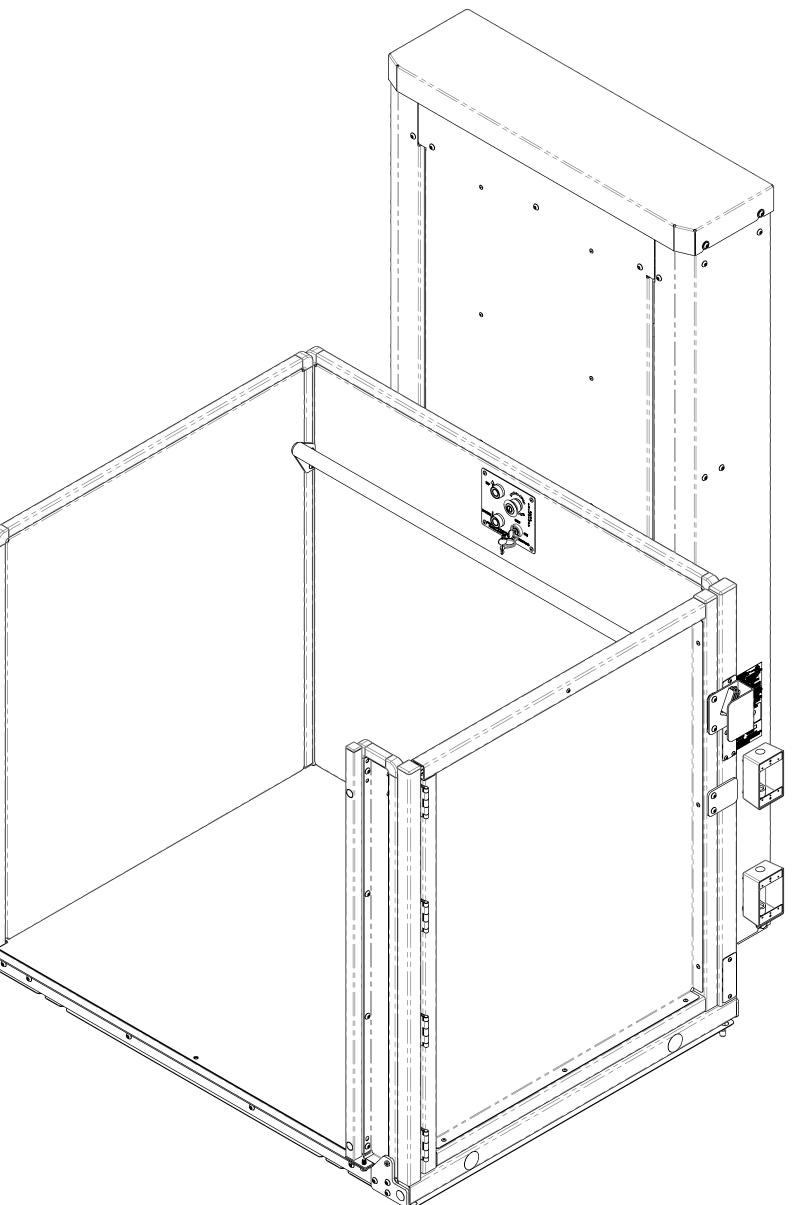
tor, 1750 rpm, 24 VDC, continuous duty. yle Poly-V belts and pulleys, 3.94:1 pulley reduction. ME screw w/bronze nut and bronze safety back up nut.

elay control.

minute maximum

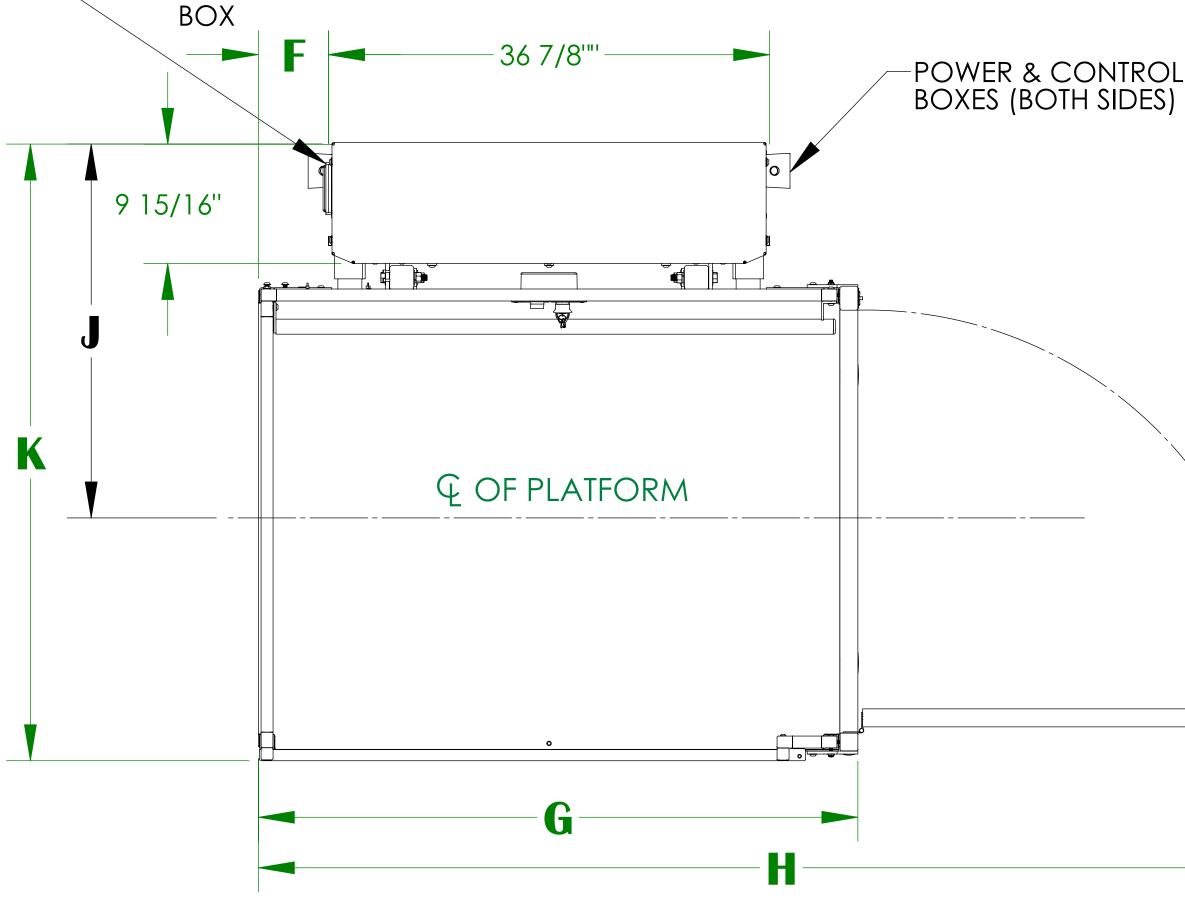
Bruno Independent Living Aids, Inc., 1780 Executive Drive, P.O. Box 84, Oconomowoc, WI 53066 Phone (800) 882-8183 Fax (262) 953-5501

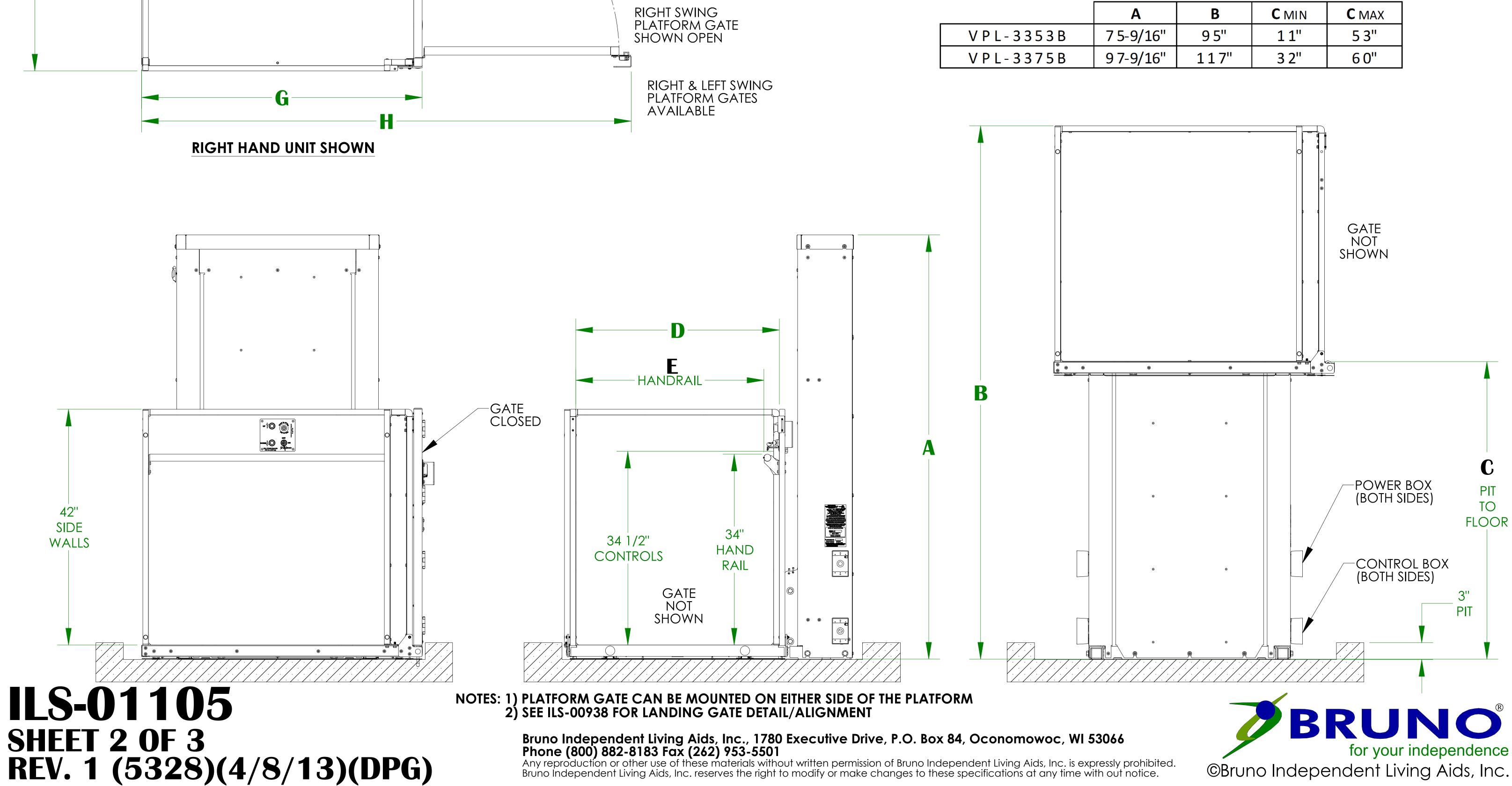
Any reproduction or other use of these materials without written permission of Bruno Independent Living Aids, Inc. is expressly prohibited. Bruno Independent Living Aids, Inc. reserves the right to modify or make changes to these specifications at any time with out notice.





UNENCLOSED 90 'ADJACENT EXIT PLATFORM W/PLATFORM GATE (PIT APPLICATION) VPL-3300B SERIES VERTICAL PLATFORM LIFT





For complete technical specifications please see ILS-01100 "VPL-3300B Series Commercial Vertical Platform Lift Technical Specification"

	D	E	F	G	Н	J	К
36"X48" PLATFORM	36-1/4"	33-1/2"	5-3/4"	49-15/16"	87-3/16"	31-9/16"	51-11/16"
36" X 5 4 " P L A T F O R M	36-1/4"	33-1/2"	8-3/4"	55-15/16"	93-3/16"	31-9/16"	51-11/16"
36"X60" PLATFORM	36-1/4"	33-1/2"	11-3/4"	61-15/16"	99-3/16"	31-9/16"	51-11/16"
42" X 6 0 " P L A T F O R M	42-1/4"	39-1/2"	11-3/4"	61-15/16"	105-3/16"	34-9/16"	57-11/16"

Α	В	C MIN	С МАХ
5-9/16"	9 5"	1 1"	5 3"
7-9/16"	117"	3 2"	6 0"

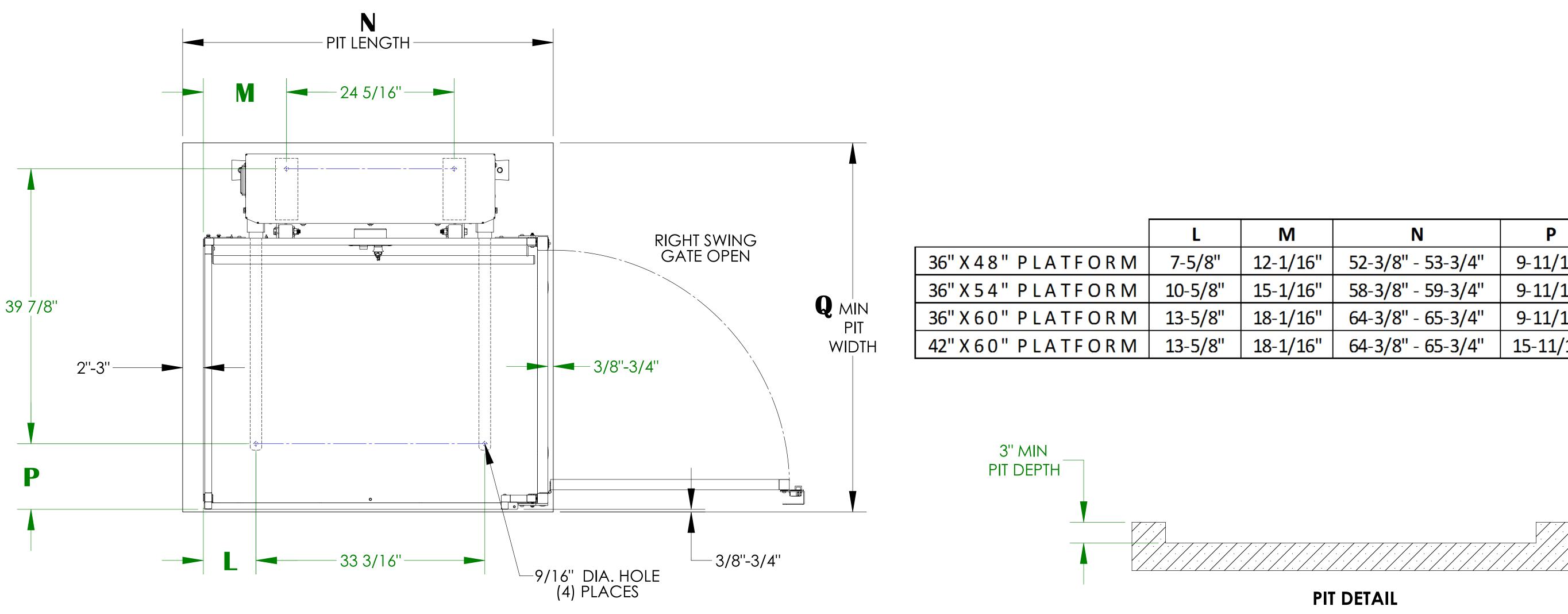
UNENCLOSED 90 °/ADJACENT EXIT PLATFORM W/PLATFORM GATE (PIT APPLICATION) VPL-3300B SERIES VERTICAL PLATFORM LIFT **ANCHOR POINT LOCATIONS/PIT DETAIL**

TECHNICAL SPECIFICATIONS

FLOOR ATTACHMENT: VPL MUST BE FASTENED TO CONCRETE SLAB USING FOUR (4) 1/2" (3/8" BOLT) X MINIMUM 2-1/2" LONG CONCRETE ANCHORS SUITABLE FOR THE ENVIRONMENT. FOLLOW SELECTED CONCRETE ANCHOR MANUFACTURERS GUIDELINES AND APPLICABLE CODES.

FLOOR REQUIREMENTS: 4" THICK 3500 PSI MINIMUM COMPRESSIVE STRENGTH, REINFORCED CONCRETE SLAB.

For complete technical specifications please see ILS-01100 "VPL-3300B Series Commercial Vertical Platform Lift Technical Specification"



UNITS WITH 90°/ADJACENT EXIT PLATFORM WITH PLATFORM GATE (PIT APPLICATION)

LS-01105**SHEET 3 OF 3 REV. 1 (5328)(4/8/13)(DPG)**



Bruno Independent Living Aids, Inc., 1780 Executive Drive, P.O. Box 84, Oconomowoc, WI 53066 Phone (800) 882-8183 Fax (262) 953-5501

Any reproduction or other use of these materials without written permission of Bruno Independent Living Aids, Inc. is expressly prohibited. Bruno Independent Living Aids, Inc. reserves the right to modify or make changes to these specifications at any time with out notice.



Q 9-11/16" 53-1/2" 9-11/16" 53-1/2" 9-11/16" 53-1/2" 15-11/16" 59-1/2"

